

Make an Emergency Kit


Extreme weather events are becoming more frequent and severe. These supplies will help you stay self-sufficient if your home loses power and/or water during a weather emergency.

- ☐ Three-day supply of non-perishable food per person, can opener and pet food
- ☐ Three-day supply of water (one gallon per person per day, plus more for pets)
- ☐ Portable, battery-, hand-crank or solar-powered radio
- ☐ Flashlights and lanterns (safer than candles)
- ☐ Toilet paper, paper towels and hand wipes
- ☐ Special needs items, such as

- ☐ Lighters or matches in a waterproof container
- ☐ Fire starter
- ☐ Personal hygiene supplies
- ☐ Cash (in case ATMs aren't working)
- ☐ A whistle to signal for help
- ☐ Signaling mirror
- ☐ First aid kit
- ☐ Extra batteries
- ☐ Spare blankets



Know what's **below.** Call before you dig.




NATURAL GAS SAFETY ACTIVITY SHEET

Recommended for Grade 7 through Adult


Visit us online at: xcelenergy.e-smartkids.com





Call Before You Dig: Please call 811 if you plan to dig or move earth in any way—even just planting a tree or shrub. This free service will arrange for marking underground natural gas and electric lines so you can dig a safe distance away from them. After you call, wait your state's required time before digging—at least two to three working days.





Word solution: UNDERGROUND

• Math solutions: 5, 72, 530, 52, 50, 2, 50, 4, 5, 72, 530

Matural Gas Satety Activity Answer Key